

Date: November 04, 2023

The General Manager,	The Vice President
Listing Department,	Listing Department,
BSE Limited,	National Stock Exchange of India Limited
Phiroze Jeejeebhoy Towers,	"Exchange Planza",
Dalal Street,	Bandra Kurla Complex,
Mumbai – 400 001	Bandra East, Mumbai – 400 051
Scrip Code: 543669	Scrip Symbol: RUSTOMJEE

Sub: Investor Presentation

We enclose herewith Investor's presentation on the Unaudited Financial Results – Limited Reviewed for the quarter and half year ended September 30, 2023.

This is also being uploaded on the Company's website at www.rustomjee.in.

You are requested to inform your members accordingly.

Yours faithfully, For Keystone Realtors Limited

Sajal Gupta Chief Finance Officer





Rustomjee

Quarterly Update

Q2 FY-24







Table of Contents

01

Company Overview

02

Performance Highlights


03

Management Structure

(11 (11/03

Company Overview

A Snapshot	04
Our Journey over Two Decades	07
Our Ecosystem	08
Technology in Planning, Execution, Sales & Marketing	09
Ongoing Projects	10
Forthcoming Projects	11
Growth Drivers	13



A Snapshot RUSTOMJEE - Leading Developer in MMR



27+Years of existence



Z Mega Townships



23+ Msf developed

39+

Msf in

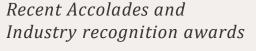
pipeline

280+Completed
Buildings





16,000
Homes
Delivered



Performance Highlights Management Structure

2024

India's Top Builders Category
SWOT CWAB Awards

Green Crusader Award
Bhamla Foundation

2023

Integrated Township Project of the year- Urbania ET Now Real Estate Awards

Best Redevelopment Project- SeasonsET Now Real Estate Awards

Best Realty Brand- Rustomjee Economic Times Group

2022

Noteworthy Project 2022 (Residential Buildings)- Elements S.W.O.T. CWAB Awards

Builders Category (Region: West) S.W.O.T. CWAB Awards



MMR

Focused

Prominent Redevelopment Player

Asset Light Model

A Snapshot (Contd.)





23+ Million Sq. Ft. delivered

Prominent MMR Real Estate developer with 23+ Million Sq. Ft. delivered and a pipeline of 39+ Million Sq. Ft. of ongoing and forthcoming projects across all price points catering to all segments of the population from Affordable to Super Premium



Capabilities and Experience

Capability and experience in developing standalone buildings, gated communities and fully integrated townships. Greenfield & brownfield developments / redevelopments by partnering with societies, land-owners and developers for residential, retail & commercial



Asset Light Approach

Asset-light approach focused on optimizing the upfront capital expenditure; achieving better return on equity and capital employed. Investment in acquisition of land only when it meets return expectations



Consumer Satisfaction

Continued focus on consumer satisfaction leading to a high level of brand loyalty and engagement

Performance Highlights Management Structure

A Snapshot (Contd.)



End to End Project Management **Capabilities**

End-to-end project capabilities with in-house expertise across Business Development, Architecture, Approvals, Construction Management, Sales & Marketing and Property Management Services



Sustainable **Development**

Strong focus on sustainability in all our developments





Experienced Management

Experienced promoters and management possessing multi-decade experience in the real estate business



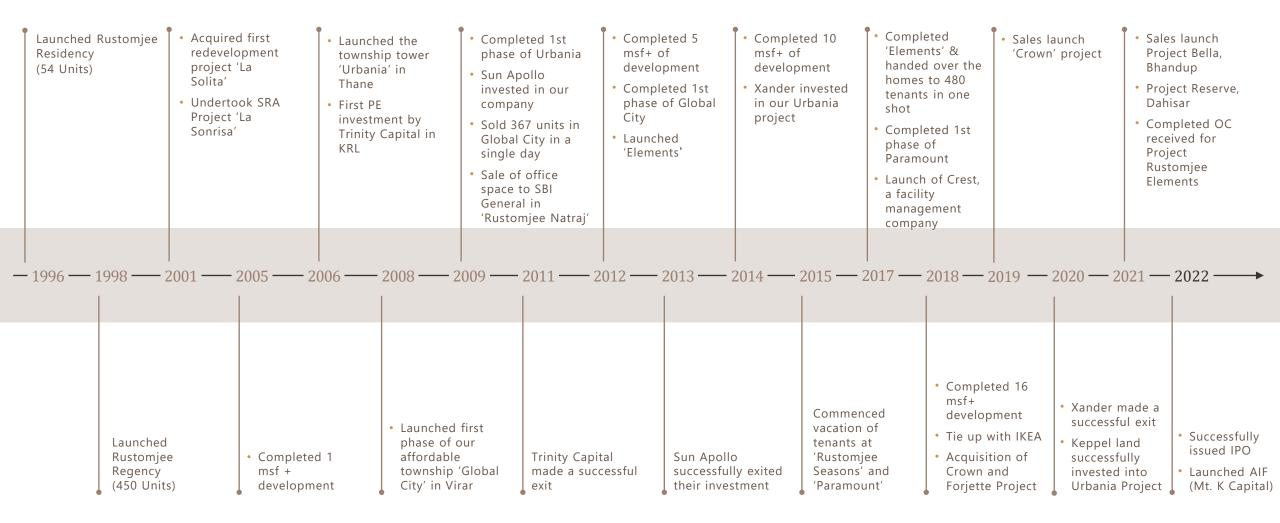
Execution Track Record

Proven expertise in executing greenfield, brownfield, development/redevelopment projects in residential & commercial segments. Enviable track record across all housing segments - affordable, mid mass, aspiration, premium and super premium. Pioneer and leading developer of large-scale redevelopment in Mumbai



Performance Highlights Management Structure

Our Journey over Two Decades



Our Ecosystem

Mt. K Kapital Category II - AIF



 A real estate focused fund management company with SEBI approved Category II Alternative Investment Fund license, promoted by Rustomjee Group.

Rustomjee Cambridge International School



- Leading IGCSE school in Mumbai with 3 branches
- It has a holistic approach to education, which focuses on academic excellence, as well as the overall development of its students
- Special focus on physical, social, emotional, creativity, imagination and confidence development among the students

Rustomjee Academy for Global Careers



- Rustomjee Academy for Global Careers (RAGC) is one of the pioneers in Vocational Education in India and has trained over 1,00,000 students across 4 campuses across Dahanu, Thane, Bengaluru and Rishikesh
- Offers a dynamic platform for individuals to upskill and broaden their horizons


CREST – Property Management Services



- Provides services post purchase of a residential and commercial assets
- CREST Service Portfolio includes:
 - Integrated Property Management
 - Facility Management
 - Staffing Solutions
 - Leasing Services
 - Project Management Consultancy
 - Property Audit
 - CAM Estimates and Budgeting

Performance Highlights Management Structure

Technology in Planning, Execution, Sales & Marketing





Project planning & Execution

- Combined implementation of ERP and BIM systems maximizes productivity and cost estimation.
- Automated and digitized invoice settlement process boosts transparency between all stakeholders.
- Smart management measures through detailed status monitoring of execution.



Sales & Customer Experience

- Helps better understand customer preferences and expedite customer purchase decisions resulting in greater efficiency and reduced manpower costs.
- CRM platform supports automation in marketing campaigns and personalized communications through intelligent chatbots.



Recent Developments

- Automated and transparent system built-into execution flow: Reduced margin of error for contractors & vendors.
- Vendor Management System launched for centralized procurement of Marketing Collaterals through SAP.
- Virtual Assistant Chatbot: Integrated, Al-driven, self-learning virtual assistant.

Ongoing Projects



Townships

- 1. Global City, Virar (W) (Affordable)
- 2. La Vie, La Familia Urbania, Thane (W)* (Mid and Mass)



Residential Projects

- 3. Crown- B & C, Prabhadevi* (Super Premium/Premium)
- 4. Bella, Bhandup (W)* (Mid and Mass)
- 5. Paramount, Khar (W) (Aspirational)
- 6. Erika, Bandra (E) (Mid and Mass)
- 7. Parishram, Pali Hill (Super Premium/Premium)
- 8. Ashiana, Juhu (Super Premium/Premium)
- 9. Aden, Bandra (E) (Aspirational)
- 10. Cleon, Bandra (E) (Mid and Mass)



Commercial

- 11. Central Park, Andheri (E)
- 12. Eaze Zone, Goregaon (W)

*Note: 1) Urbania is JV project, our economic interest is 51%. 2) Crown is a DM Project, our DM Fees is the balance project surplus. 3) Bella is JV project, our economic interest is 58%. | Category classification (by ticket size): Super Premium: > INR 150 mn, Premium: ₹70-150 Mn, Aspirational: ₹30-70 Mn, Mid & Mass: ₹10-30 Mn, Affordable: < ₹10 Mn



Forthcoming Projects



Townships

- 1. Global City, Virar (W) (Affordable)
- 2. Urbania, Thane (W) (Mid and Mass)



Commercial

17. Urbania Commercial 18. OB12 + 13, Bandra (E)



Residential Projects

- 3. Garden Estate, Thane (W) (Mid and Mass)
- 4. Charkop, Kandivali (W) (Mid and Mass)*
- 5. Ozone (Phase II), Goregaon (W) (Affordable)
- 6. Dombivli (Affordable)
- 7. Dnyaneshwar Nagar, Sewri (Mid and Mass)
- 8. Ambedkar Nagar, Khar (W) (Aspirational)
- 9. Jyotirling, Goregaon (E)* (Mid and Mass)
- 10. Cliff Tower, Bandra (W) (Super Premium / Premium)
- 11. Bandstand, Bandra (W) (Super Premium / Premium)
- 12. Jariwala Compound, Mahim (W)* (Aspirational)
- 13. Sagar Tarang, Andheri (W)
- (Super Premium / Premium)
- 14. Vivekanand CHSL, Bandra (E) (Aspirational)
- 15. Kher Nagar, Bandra (E)
- (Mid and Mass)
- 16. Basant Park, Chembur (Aspirational)



Plotted Development

19. Khopoli (Affordable)



Under planning

- 20. Naigaon
- 21. Manori



New Additions (FY 24)

- 22. Dhuruvadi, Prabhadevi (Aspirational)
- 23. Panorama, Pali Hill (Super Premium / Premium)
- 24. Majithia Nagar, Kandivali (W) (Mid and Mass)
- 25. Crescent Apartments, Pali Hill (Super premium/Premium)

Performance Highlights Management Structure Borivali Navi Mumbai Chembur Bandra (W) Prabhadevi Churchgate Keystone Realtors Limited

Company Overview

*Note: 1) Urbania is JV project, our economic interest is 51%. 2) Charkop is a JV Project, our economic Interest is 73%. 3) Jyotirling is a JV project, Our Economic interest is 33.33% 4) Jariwala is a DM project with DM fee of 17% of the project revenue + Incentive fee

Company Overview

Performance Highlights Management Structure


25 Forthcoming ~28.55 msf saleable

~28.55 msf saleable



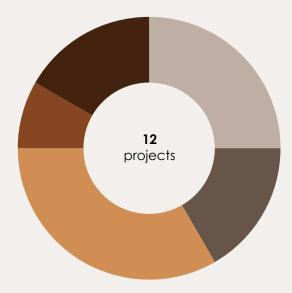
12 Ongoing

~4.04 msf saleable



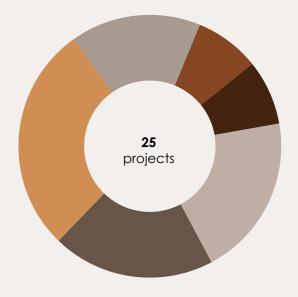
Strong residential project pipeline in place for future growth

Ongoing Projects






Forthcoming Projects



Super Premium/Premium	5
Aspirational	5
Mid & Mass	7
Affordable	4
Commercial	2
Under Planning	2

Growth Drivers





Continue to build an asset light business model



Leverage our leadership position in the **redevelopment space** and micro markets that we operate in



Grow our presence in the **mid/mass and aspirational** category



Focus on growth areas in proximity of **upcoming infrastructure projects**




Leverage technology to improve operational efficiency

(1') UL 1/03

Performance Highlights

Performance Snapshot (For the quarter)	15
Operational Highlights	16
Completed projects	17
Ongoing projects	18
Forthcoming Projects	19
Category wise Performance	20
Historical Operational Performance (Last 5Q)	22
New Launches (YTD)	23
Projects Completed (YTD)	24
New Project Addition (YTD)	25
Cash Flows	26
Financial Summary	27
ESG	29



Performance Snapshot (Q2 FY-24)



Area Sold

0.16 Mn Sq.Ft.

RERA Projects Completed – 5

3.12 Mn Sq.Ft.

Revenue

₹ 6.18 Bn

Pre-Sales Value

₹ 3.06_{Bn}

Projects Added – 1

₹ 11.5 Bn - GDV ₹ 1.5 Bn

EBITDA*

₹ 0.01 Bn

Collections

₹ 5.85 Bn

OCF

PAT*

₹ 0.04 Bn

*EBITDA and PAT will be INR 0.22 Bn (18%) and INR 0.20 Bn (17%) respectively, after removing the effect of 2 Legacy projects. Keystone Realtors Limited

Operational Highlights

PARTICULARS	H1 FY24	H1 FY23	YoY Growth (%)	FY 23
Area Sold (Mn Sq. Ft.)	0.45	0.49	-8%	1.03
Pre-Sales Value (₹ Bn)	8.07	6.98	16%	16.04
Collection (₹ Bn)	10.80	7.47	45%	18.62

Pre-Sales

Pre-Sales of INR 3.06 bn for Q2 FY24. Pre-Sales for H1 FY24 is INR 8.07 bn as compared to INR 6.98 bn for H1 FY23 showing a growth of 16% YoY on half yearly basis.

Collections

 Collections are robust at INR 5.85 bn in Q2 FY24. Collection for H1 FY24 stood at INR 10.80 bn as compared to INR 7.47 bn in H1 FY23 showing a growth of 45% YoY on half early basis.

Completions

Completed 5 RERA Projects
 having a total construction area of
 3.12 mn sqft.

Business Development

- Added 1 Project in Q2FY24
 having saleable Area of 0.25 mn
 sq ft and estimated GDV of ₹ 11.5
 bn
- With this, we have added a total of 4 projects in H1 FY24 with an estimated GDV of INR 36.44 bn.

Completed Projects as on 30th September 2023

SR. NO.	NAME OF PROJECT	TOTAL SALEABLE AREA (MN SQ FT)	UNSOLD SALEABLE AREA (MN SQ FT)	SOLD RECEIVABLE (INR BN)	EST UNSOLD INVENTORY (INR BN)	COST TO COMPLETE [*] (INR BN)
01	Seasons Wing D	0.34	0.13	0.08	4.37	1.00
02	Elements Wing C	0.14	0.03	-	1.45	0.39
03	Global City Phase 1	3.95	0.03	0.04	0.11	-
04	Global City Phase 2	0.50	0.02	0.04	0.11	0.16
05	Urbania	1.27	0.07	0.43	0.70	0.93
06	Elita	0.28	-	0.05	-	-
07	Crown Tower A	0.47	0.06	1.33	2.59	1.70
08	Summit	0.40	0.01	0.45	0.13	0.38
09	Yazarina	0.06	0.01	0.01	0.21	0.15
	Total	7.41	0.36	2.43	9.67	4.71

^{*}Represent hard cost (Land, Construction, FSI & Approval) | *In addition, there is S&M, HR, Admin cost ~10% of Sales

Ongoing Projects as on 30th September 2023

CATEGORY	NO. OF PROJECTS	TOTAL SALEABLE AREA (MN SQ FT)	UNSOLD SALEABLE AREA (MN SQ FT)	SOLD RECEIVABLE (INR BN)	EST UNSOLD INVENTORY (INR BN)	COST TO COMPLETE [*] (INR BN)
Residential (A)	10	3.76	1.32	17.84	29.12	25.41
Super Premium/Premium	3	1.09	0.31	6.49	13.45	8.09
Aspirational	2	0.14	0.08	0.61	2.61	2.00
Mid & Mass	4	2.02	0.77	9.47	12.24	14.66
Affordable	1	0.51	0.16	1.27	0.82	0.66
Commercial (B)	2	0.28	0.05	0.06	0.71	0.20
Total (A+B)	12	4.04	1.37	17.90	29.83	25.61

Forthcoming Projects as on 30th September 2023

CATEGORY	NO. OF PROJECTS	SALEABLE AREA (MN SQ FT)	EST. GDV (₹ BN)	COST TO COMPLETE* (₹ BN)
Residential (A)	21	23.58	316.81	188.34
Super Premium/Premium	5	0.91	46.39	23.92
Aspirational	5	1.53	46.08	26.59
Mid & Mass	7	9.78	162.06	103.89
Affordable	4	11.35	62.27	33.95
Commercial (B)	2	4.97	62.41	41.99
Total (A+B)	23	28.55	379.22	230.33

^{*}Represent hard cost (Land, Construction, FSI & Approval) | *In addition, there is S&M, HR, Admin cost ~10% of Sales

Category-wise Performance for Q2 & H1 FY-24

CATEGORY	F	PRE-SALES (₹ BN)			PRE-SALES (₹ BN)		
	Q2 FY-24	Q2 FY-23	% CHANGE	H1 FY-24	H1 FY-23	% CHANGE	
Super premium / Premium	1.23	0.89	39%	2.37	1.21	97%	
Aspirational	0.22	0.81	-73%	1.02	1.08	-6%	
Mid & Mass	1.42	2.33	-39%	4.42	3.81	16%	
Affordable	0.18	0.29	-37%	0.26	0.70	-63%	
Commercial	-	0.23	-100%	-	0.19	-100%	
Total	3.06	4.55	-33%	8.07	6.98	16%	

Sales grew at 16% on Half yearly Basis

Category-wise Performance for Q2 & H1 FY-24

CATEGORY	co	COLLECTIONS (₹ BN)			COLLECTIONS (₹ BN)		
	Q2 FY-24	Q2 FY-23	% CHANGE	H1 FY-24	H1 FY-23	% CHANGE	
Super premium / Premium	2.59	0.83	212%	3.49	2.59	35%	
Aspirational	0.88	1.32	-33%	1.83	1.98	-8%	
Mid & Mass	2.15	0.98	120%	4.96	2.17	129%	
Affordable	0.22	0.22	1%	0.52	0.62	-16%	
Commercial	-	0.09	-100%	-	0.10	-100%	
Total	5.85	3.44	70%	10.80	7.47	45%	

Collections are robust at INR 5.85 bn in Q2. Achieved growth of 45% on Half Yearly basis.

Historical Operational Performance (Last 5 Quarters)



New Launches in YTD Sept-23

PROJECT NAME	LAUNCH QUARTER	LOCATION	CATEGORY	NATURE OF DEVELOPMENT	RERA COMPLETION DATES	SALEABLE AREA (MN SQ. FT)	EST GDV (₹ BN)
Rustomjee Cleon	Q1 FY 24	Bandra E	Mid & Mass	Redevelopment	Jun-27	0.06	1.31
LA VIE – Tower A, Rustomjee Urbania	Q1 FY 24	Thane W	Mid & Mass	JDA + JV	Dec-28	0.52	7.59
Total						0.58	8.90

*In Oct '23, launched 2 Towers in Urbania with GDV of INR 13.48 bn

Projects Completed in YTD Sept-23

PROJECT NAME	COMPLETION QUARTER	LOCATION	CONSTRUCTION AREA (MN SQ. FT)
Crown Tower A*	Q2 FY 24	Prabhadevi	1.78
Urbania Wing D & Urbania Wing L (Azziano)	Q2 FY 24	Thane W	0.89
Summit*	Q2 FY 24	Borivali E	0.41
Yazarina III	Q2 FY 24	Dadar Parsi Colony	0.04
Total			3.12

Highest ever completions in any quarter admeasuring 3.12 mn sqft of construction area across 5 RERA Projects

New Project Addition in YTD Sept-23

PROJECT NAME	QUARTER OF ACQUISITION	LOCATION	CATEGORY	NATURE OF DEVELOPMENT	SALEABLE AREA (MN SQ. FT)	EST GDV (₹ BN)	CURRENT STATUS
Dhuruvadi	Q1 FY 24	Prabhadevi	Aspirational	Re-development	0.12	4.25	Term Sheet executed. Finalization of definitive documents under process.
Panorama	Q1 FY 24	Pali Hill	Super Premium/ Premium	Re-development	0.06	3.75	Development Agreement Executed. Approval in Process.
Majithia Nagar	Q1 FY 24	Kandivali W	Mid & Mass	Re-development	0.83	16.95	LOI Executed. Finalization of definitive documents under process.
Crescent Apartments	Q2 FY 24	Pali Hill	Super Premium/ Premium	Re-development	0.25	11.49	LOA Received. Finalization of definitive documents under process.
Total					1.26	36.44	

All the above projects are Redevelopment – Total of 388 existing members will be rehoused

Cash Flows

PARTICULARS (₹ Mn)	Q2 FY-24	Q1 FY-24	Q2 FY-23	H1 FY-24	H1 FY-23	FY 22-23
Operating Activities						
Net Collections	2,983	2,241	1,961	5,224	4,794	10,839
Receipts from DM / JV Projects	18	321	20	339	20	152
Construction Cost	(597)	(769)	(681)	(1,365)	(1,561)	(3,152)
Land and Approval Payments	(317)	(164)	(125)	(481)	(661)	(1,470)
Employee and Admin Expenses	(531)	(347)	(295)	(877)	(619)	(1,351)
Statutory Payments	(65)	(176)	(247)	(242)	(267)	(433)
NET CASH FLOW FROM OPERATING ACTIVITIES (A)		1,107	633	2,598	1,705	4,585
Investment Activities						
Investment in New Projects	(534)	(304)	(339)	(838)	(487)	(1,732)
Inflow from Investment Activities	0	(23)	(34)	(23)	(510)	(451)
Other Investments (FD & Mutual Fund)	(53)	66	27	13	(35)	(50)
NET CASH FLOW FROM INVESTMENT ACTIVITIES (B)		(261)	(346)	(848)	(1,033)	(2,233)
Financing Activities						
Debt Drawdown		90	422	290	2,808	3,859
Proceeds from IPO (net of expenses)		(22)	(87)	(23)	1,569	6,989
Repayments		(472)	(709)	(1,682)	(4,065)	(9,586)
Others	0	0	(23)	0	(22)	(15)
Finance Costs		(78)	(303)	(150)	(535)	(824)
NET CASH FLOW FROM FINANCING ACTIVITIES (C)	(1,083)	(482)	(699)	(1,564)	(245)	423
Net Cash Flows for the Period (A+B+C)	(179)	364	(412)	186	428	2,775

OCF in Q2 is INR 1.49 bn showing a growth of 136% YoY

OCF in H1 is INR 2.6 bn showing a growth of 52% YoY

Investment in New Projects in H1 is INR 0.84 bn showing a growth of 72% YoY

Financial Summary – Profit & Loss

CONSOLIDATED RESULTS (₹ Mn)	Q2 FY-24	Q1 FY-24	Q2 FY-23	H1 FY-24	H1 FY-23	FY 22-23
Revenue from Ops	6,180	2,720	462	8,900	2,148	6,857
Other Income	153	109	95	261	170	392
Total Income	6,333	2,828	557	9,161	2,317	7,249
EBITDA*	9	742	31	751	151	1,431
PBT	(75)	663	(25)	588	53	1,025
PAT	(53)	461	(28)	408	19	743
Share of Profit / (Loss) from JVs / Associates	95	4	(18)	99	(22)	52
PAT after Share of Profits	42	465	(46)	507	(4)	795
PAT after Non controlling Interest	44	470	(49)	513	(2)	818
EBITDA Margin %	0%	26%	6%	8%	7%	20%
PBT %		23%	(5%)	6%	2%	14%
PAT after Non controlling Interest %	1%	17%	(9%)	6%	0%	11%
Adjusted EBITDA*#		859	119	2,010	645	2,203
Adjusted EBITDA %	18%	30%	21%	22%	28%	30%

*After removing the effect of 2 Legacy projects, EBITDA and PAT will be INR 220 Mn (18%) and INR 198 Mn (17%) respectively

*EBITDA and Adjusted EBITDA include Other income | *Adjusted EBITDA is after grossing up of finance cost included in cost of sales

Financial Summary – Debt Movement

DEBT MOVEMENT (₹ MN)	Q2 FY-24	Q1 FY-24
Gross Debt	3,481	4,281
Less: Cash and Cash Equivalents	4,830	4,790
Net Debt	(1,348)	(509)
Equity	17,314	17,244
Gross Debt to Equity Ratio	0.20	0.25
Net Debt to Equity Ratio	(0.08)	(0.03)
Debt in JV Co KRL Share	585	625

ICRA has assigned a rating of "A-" with stable outlook

ESG (Environmental, Social and Governance)





Environmental Initiatives

- E-waste and Hazardous waste management have been complied with at all project sites
- Engaging with our external stakeholders - value chain partners on ESG requirements
- Cascading EHS and sustainability policy across the organization
- Continuous monitoring of water withdrawal from various sources, consumption and recycling
- Ensuring regular compliance proactively and adapting and complying with new regulations (e.g. Environmental Acts)
- Calculating Scope 1 & Scope 2 carbon emissions, energy and water intensity across projects
- Consolidating data on Environment and social indicators for our BRSR report



Social Initiatives

- Awarded A+ Grade by the Government of Maharashtra and title of the Best Vocational Training Provider by the UK India British Council & FICCI
- Rustomjee Educate a child initiative: Every time a family buys a Rustomjee home, a child is educated for a year (More than 1,000 children educated)
- Labour welfare compliance by contractors improved from 50% to 80%
- Awareness and training on Health and Safety at sites for employees and workers
- Zero fatalities and NIL high Consequence incidents (injury / illness) reported
- Engaging virtually with our key suppliers on their ESG practices & material issues



Governance

Policies Implemented:

- Anti bribery and anti corruption policy
- EHS policy
- Sustainability policy
- Diversity and Inclusion
- Information Security
- · Grievance management


Update for Q2 FY24:

- Setting KPI's for each function / department related to ESG based on material issues
- Initiated collection of data for all new and upcoming projects starting from and to include demolition, excavation and piling stages
- Initiated collation of data on Purchased goods and contractor related fuel consumption for upstream activities to calculate scope 3 emissions
- Identifying the best software for collection & calculation of ESG data for internal and external comparison and improvement

(12) (J2)/03

Management Structure

Experienced Promoters and Directors	31
Supported by a Professional Management Team	32
Shareholding Pattern at the End of Quarter	33
Completed Projects	34



Experienced Promoters and Directors



Boman Irani

- 27+ years of Real Estate experience
- President of CREDAL



Chandresh Mehta EXECUTIVE DIRECTOR

- 27+ years of Real Estate Experience
- Directs the redevelopment initiatives for the Group



Percy Chowdhry EXECUTIVE DIRECTOR

- 24+ years of Real Estate Experience
- Directs Sales, Marketing and HR functions

Independent Directors



Ramesh Tainwala
NON-EXECUTIVE INDEPENDENT
DIRECTOR

 Previously associated with Samsonite International as CEO



Rahul Divan
NON-EXECUTIVE INDEPENDENT
DIRECTOR

• Founding partner of Rahul Gautam Divan & Associates



Seema Mohapatra
NON-EXECUTIVE INDEPENDENT
DIRECTOR

 Was associated with BBC World Service Trust India as a trustee

Supported by a Professional Management Team



Sajal Gupta (GROUP CFO & HEAD CORPORATE STRATEGY)



Bimal Nanda (GROUP CS AND COMPLIANCE OFFICER)



Venkatraman B. (TECHNICAL ADVISOR TO THE BOARD)



Rakesh Setia (CHIEF SALES OFFICER)



Anupam Verma (PRESIDENT & CEO - KAPSTONE CONSTRUCTIONS)



Mahesh Gera (GROUP CHIEF HUMAN RESOURCES OFFICER)



Harsh Chandra (PRESIDENT & CEO - SRA)



Manish Sawant (PRESIDENT - LIAISONING)



Atul Date (CHIEF OF PLANNING & ARCHITECTURE)



Binitha Dalal (ASSOCIATE VICE PRESIDENT)



Parag Saraiya (PROJECT CEO)



Vishal Bafna (PROJECT GROUP HEAD)



Jennifer Sanjana (President & Project CEO)



Nilesh Nimbalkar (ASSOCIATE VICE PRESIDENT)



Sreedharan Veede (SENIOR VICE PRESIDENT-SPECIAL PROJECTS)



Vineet Mehta (SENIOR VICE PRESIDENT -OPERATIONS)



Manish Randev (PROJECT CEO -VIRAR AH)



Vinayak Bhosale (Chief Operating Officer)

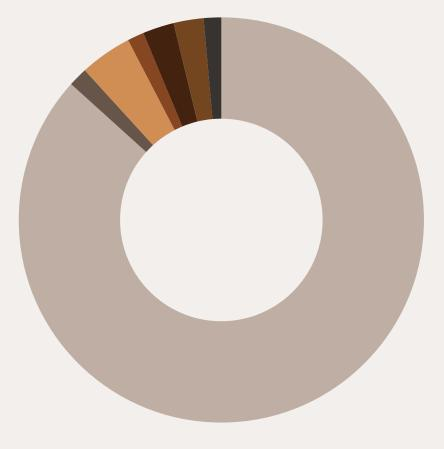


Rahul Mahajan (GROUP CHIÉF INFORMATION OFFICER)



Aradhana Prabhakar (HEAD - LEGAL)

Shareholding Pattern as on 30th Sept'23



Promoter	86.70%
FPI	1.53%
Mutual Funds	4.16%
Insurance	1.32%
AIF	2.50%
Bodies Corporate	2.39%
Others	1.40%

FPIs

Abu Dhabi Investment Authority Morgan Stanley India Societe Generale

Mutual Funds

Tata Mutual Fund Aditya Birla Sun Life Quant Mutual Fund Bandhan Mutual Fund

AIF

HDFC CAPITAL 360 One Special

Bodies Corporate

Plutus Wealth Management LLP Mahima Stocks Pvt Ltd One Up Financial Consultants Pvt Ltd

Insurance

SBI Life Insurance HDFC Life Insurance

Completed Projects



Townships

- 1. Global City, Virar (W) Phase 1
- 2. Global City, Virar (W) Phase 2
- 3. Urbania, Thane (W)



Residential Projects

- 4. Elements Off Juhu Circle
- 5. Seasons, Bandra (E)
- 6. Meridian, Kandivali (W)
- 7. Elanza, Malad (W)
- 8. Elita, Andheri (W)
- 9. Paramount, Khar (W)
- 10. Ozone, Goregaon (W)
- 11. Oriana, Bandra (E)
- 12. Acres, Dahisar (W)
- 13. Adarsh, Malad (W)
- 14. Yazarina, Dadar Parsi Colony
- 15. Ciroc, Juhu
- 16. Raag, Goregaon (E)
- 17. Shimmer, Juhu
- 18. 7 JVPD, Juhu



Residential Projects (Contd.)

- 19. 9 JVPD, Juhu
- 20. Central Park, Andheri (E)
- 21. Buena Vista, Bandra (W)
- 22. La Sonrisa, Matunga (E)
- 23. La Solita, Bandra (W)
- 24. La Roche, Bandra (W)
- 25. Orva, Bandra (W)
- 26. Riviera, Malad (W)
- 27. Meadows, Mahim (E)
- 28. Gagan, Goregaon (E)
- 29. Summit & Pinnacle, Borivali (E)
- 30. Crown, Tower A, Prabhadevi




Commercial

- 31. Sangam, Santracruz (W)
- 32. Natraj, Andheri (E)
- 33. Aspiree, Sion (E)



Disclaimer

Some of the statements in this presentation may be 'forwardlooking statements' within the meaning of applicable laws and regulations. Actual results might differ substantially from those expressed or implied. Important developments that could affect the company's operations include changes in the industry structure, significant changes in the political and economic environment in India and overseas, receipt of approvals, tax laws, duties, litigation and labor relations.





Thank You

KEYSTONE REALTORS LIMITED

702, Natraj, M.V. Road Junction, Western Express Highway, Andheri East, Mumbai – 400 069

Website: www.rustomjee.com

INVESTOR RELATIONS CONTACT

Email: investor-relations@rustomjee.com

Tel: 022 - 667 66 888